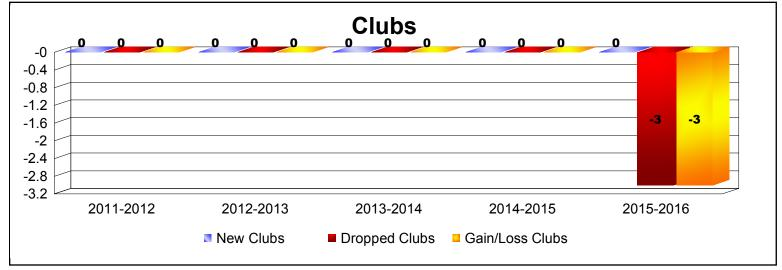
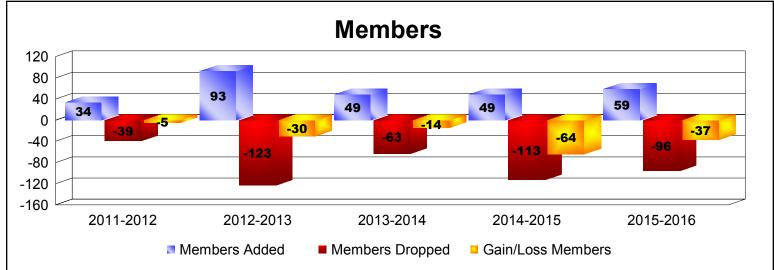
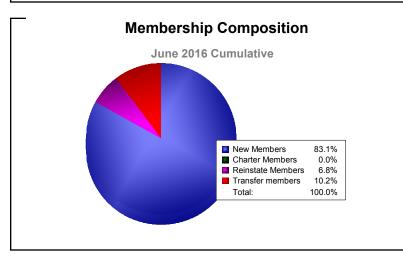
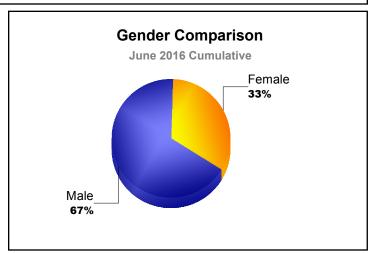
District 104A1 As of June 2016 Cumulative

Year	New Clubs	Dropped Clubs	Gain/ Loss Clubs	New Members	Charter Members	Reinstate Members	Transfer Members	Total Member Added	Total Members Dropped	Gain/ Loss Members
2011-2012	0	0	0	30	0	3	1	34	-39	-5
2012-2013	0	0	0	87	0	5	1	93	-123	-30
2013-2014	0	0	0	49	0	0	0	49	-63	-14
2014-2015	0	0	0	32	0	1	16	49	-113	-64
2015-2016	0	-3	-3	49	0	4	6	59	-96	-37
Average	0	-1	-1	49	0	3	5	57	-87	-30









MBR0065 Page 1 of 1 9/15/2016 10:47:10AM